

SAW Components

Preliminary Data Sheet B3845





SAW Components B3845
Low-Loss Filter 427,25 MHz

Preliminary Data Sheet

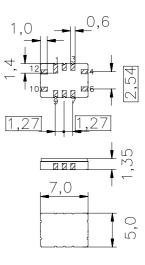
Ceramic package QCC12B

Features

- Low-loss filter
- Temperature stable
- Package for Surface Mounted Technology (SMT)
- Hermetically sealed ceramic package

Terminals

Gold-plated



Dimensions in mm, approx. weight 0,2 g

Pin configuration

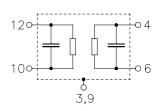
Input

12 Input ground or bal. input

4 Output

6 Output ground or bal. output

3, 9 Case - ground 1, 2, 7, 8 To be grounded



Туре	Ordering code	Marking and Package	Packing
		according to	according to
B3845	B39421B3845Z910	C61157A0007A052	F61074V8038Z000

Electrostatic Sensitive Device (ESD)

Maximum ratings

Operable temperature range	T	- 45/+ 85	°C	
Storage temperature range	$T_{\rm stg}$	– 40/+ 85	°C	
DC voltage	$V_{\rm DC}$	0	V	
Source power	P_{s}	10	dBm	source impedance 75 Ω



SAW Components B3845

427,25 MHz **Low-Loss Filter**

Preliminary Data Sheet

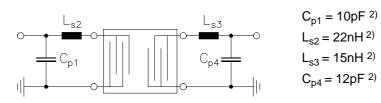
Characteristics

T = -40 ... +85 °COperating temperature:

 $Z_{\rm S}$ = 75 Ω and matching network $Z_{\rm L}$ = 75 Ω and matching network Terminating source impedance: Terminating load impedance:

		min.	typ.	max.	
Nominal frequency	f _N	_	427,25	_	MHz
Insertion attenuation at $f_{\rm N}$ (T=25 °C)	α_{N}	6,0	6,5	8,0	dB
Variation of insertion att. (rel. to $\alpha_\text{N})$	$lpha_{rel}$	_	_	±0,9	dB
Frequency response					
3 dB Lower frequency	f _{L 3dB}	_	426,55	426,75	MHz
3 dB Upper frequency	f _{U 3dB}	427,75	428,25	_	MHz
35 dB Lower frequency	f _{L35dB}	424,25	425,30	_	MHz
35 dB Upper frequency	f _{U35dB}	_	429,50	430,25	MHz
Amplitude ripple (peak to adjacent valley)					
$f_{N} \pm 100 \; kHz$		_	0,3	0,5	dB
Relative attenuation	$lpha_{rel}$				
f _N - 200,0 MHz f _N - 10,0 MHz		40	48	_	dB
$f_{\rm N}$ - 10,0 MHz $f_{\rm N}$ - 3,0 MHz		35	42	_	dB
$f_{\rm N}$ + 3,0 MHz $f_{\rm N}$ + 10,0 MHz		35	48	–	dB
$f_{\rm N}$ + 10,0 MHz $f_{\rm N}$ + 200,0 MHz		40	52	_	dB
Temperature coefficient of frequency 1)	TC _f	_	- 0,036	_	ppm/K ²
Turnover temperature	T_0	<u> </u>	25	_	°C

Matching circuit:



$$L_{10} = 22 \text{nH}^2$$

$$_{-s2} = 22 nH^{2}$$

$$L_{s3} = 15 nH^{2}$$

$$C_{p4} = 12pF^2$$

¹⁾ Temperature dependance of f_c : $f_c(T_A) = f_c(T_0)(1 + TC_f(T_A - T_0)^2)$

²⁾ Element values depend on PCB layout

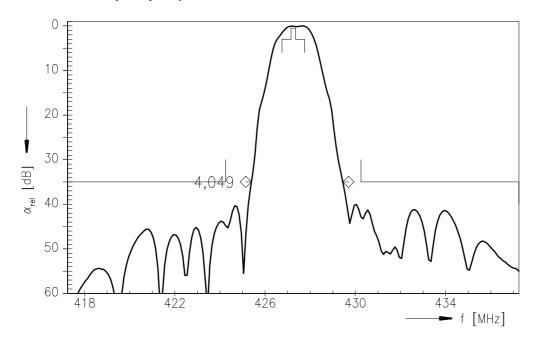


SAW Components B3845

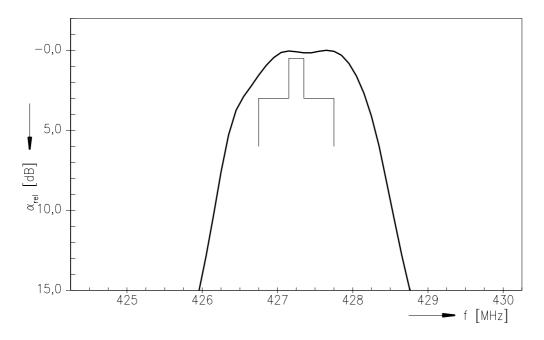
Low-Loss Filter 427,25 MHz

Preliminary Data Sheet

Normalized frequency response



Normalized frequency response





SAW Components B3845

Low-Loss Filter 427,25 MHz

Preliminary Data Sheet

Published by EPCOS AG Surface Acoustic Wave Components Division, SAW MC IS, P.O. Box 80 17 09, 81617 Munich, GERMANY

© EPCOS AG 2002. Reproduction, publication and dissemination of this brochure and the information contained therein without EPCOS' prior express consent is prohibited.

Purchase orders are subject to the General Conditions for the Supply of Products and Services of the Electrical and Electronics Industry recommended by the ZVEI (German Electrical and Electronic Manufacturers' Association), unless otherwise agreed.

This brochure replaces the previous edition.

For questions on technology, prices and delivery please contact the Sales Offices of EPCOS AG or the international Representatives.

Due to technical requirements components may contain dangerous substances. For information on the type in question please also contact one of our Sales Offices.